



Data sheet

Fume hood Compact Line DCL-1500 SS WALK-IN



Standard equipment for fume hoods:

- structure entirely made of galvanized steel without the use of wood-based materials

- toughened glass window, lifted manually with counterweight, opened upwards with a lock on height 500 mm (max 1850mm),

additionally sliding windows (right / left). The window has a system preventing the uncontrolled fall of the window

- energy-saving linear LED lighting separated from the fume hood's working chamber with a glass pane

- a double rear wall system with exhaust gaps in the upper and lower part ensuring the correct extraction of vapors that are lighter or heavier than air, without swirls and dead zones

- safety flap in the ceiling ensuring decompression in the event of uncontrolled pressure increase in the working chamber

- full monitoring set (Schneider brand) of air flow velocity in the fume cupboard window compliant with the PE-EN 14175 standard. : PN-EN 14175; PN-EN 14056; PN-EN 13150

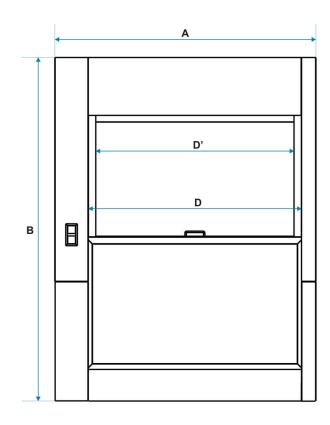


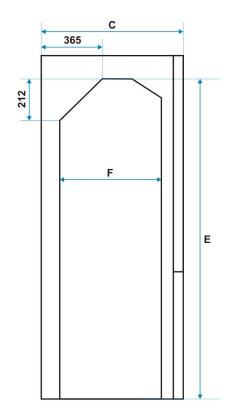
1/3

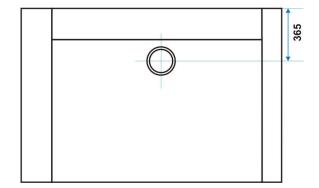


TECHNICAL DATA - DIMENSIONS

overall dims [mm]	
width A	1500
height B	2385-2850
depth C	1200
working space dims (mm)	
width D	1170
window width D1	1110
height E	2145
depth F	845









Bank: ING BŚ o/Wodzisław Śl. Nr rachunku: 90 1050 1403 1000 0022 0879 5498 Nr rej. W BDO 000005609 NIP: 647-216-26-87 REGON: 276111984 Sąd Rejonowy w Gliwicach, X Wydział Gospodarczy KRS 0000083696



A. POLOK – KOWALSKA, S. KOWALSKI 44-300 WODZISŁAW ŚLĄSKI, UL. KOKOSZYCKA 172 C

TECHNICAL DATA

750 - 1200
0,3 - 0,5
82
230 VAC 50Hz
Ø 250
class I
double rear wall
standard: - FM 550-A-0-E controller with a speed sensor AFS 100 in the fume hood window and the FA-0025-3 operator panel option: - ICM 500-F-EU controller with flow control - ICM 500-FP-EU controller with flow control and cooperation with BMS - other Schneider controllers available on request
standard: - manual with counterweight (lock at a height of 500mm, maximum opening 1850mm) option: - SC 500 - Auto Protect system - with foot switch - SC 500 - Auto Protect system - with panel switch
The frame is made entirely of galvanized steel. External housing made of galvanized and painted with epoxy paint steel
galvanized steel painted with epoxy paint
24 months
POL-EKO-APARATURA

Other optional equipment:

- main switch
- anti-shock switch
- safety switch
- 400VAC IP44 socket
- additional 230VAC IP44 sockets
- 230VAC sockets inside the working chamber IP44
- Manual Protect system battery backup of the monitoring set
- power supply control of the socket with the option of timer setting
 additional gas taps
- metal cabinet key lock under the tabletop
- explosion-proof equipment EX
- side glazing
- truss made of acid-resistant steel, on the back wall of the manipulation chamber
- inspection openings
- flexible strip brush

